# MJA 219 (5) • 4 September 2023

# The changing landscape of clinical trials in Australia

xamining the clinical trials landscape in Australia is important for governance and to expand knowledge about trial activity to health professionals, the public and funders. There is a strong history of Australian trials addressing important health care questions by covering a range of diseases, patient groups, prevention and treatment modalities. Trial results can drive change by informing best practice in health care and future research.

In this perspective, we present key findings from a comprehensive report of Australian clinical trial activity from 2006 to 2020.<sup>2</sup> We describe characteristics and trends of Australian trials, make international comparisons, and outline areas for further enquiry or support. Data are sourced from the Australian New Zealand Clinical Trials Registry (ANZCTR) that captures over 95% of registered trials occurring in Australia through trial registration and data feed from ClinicalTrials.gov.<sup>2</sup> The methods are detailed in the Supporting Information.

# Australian trial activity compares favourably internationally

Australia has a highly active trials community, exemplified by the number, breadth and sponsorship

of trials (Box 1). From 2006 to 2020, over 18 000 trials recruiting participants in Australia were registered, 40% of those in the period 2016–2020. This includes Australia-only (12775 trials, 69%) and multinational trials (5678 trials, 31%). These trials planned to recruit a total of 8.7 million people from 2006 to 2020, albeit this includes participants in Australia and internationally.

Australian trial activity (number of trials per capita) compares favourably with other OECD countries, with more activity in Australia than in France, Germany, and the United States (Box 2). Few countries have more activity than Australia, including Belgium and Denmark. An even further improvement of Australia's trial activity could be achieved by better integration of trial research in routine health care. The implementation of the Australian Commission on Safety and Quality in Health Care National Clinical Trials Governance Framework<sup>5</sup> in public and private health services is expected to address this need. Streamlining of approval processes for trial start-up is anticipated through the proposed National One Stop Shop platform.<sup>6</sup>

The impact of the COVID-19 pandemic on trial activity is complex, with further in-depth analysis desirable. Data from the first 11 pandemic months suggest a decline in the number of Australian trials starting in 2020 (17% fewer than in 2019). Initial reports indicate a similar decline of non-COVID-19 trials in Europe and the US in 2020,<sup>7,8</sup> and a nominal reduction in new trials internationally in 2021.<sup>3</sup>

### Smaller trials over time

Although there has been an increase in the number of Australian trials over time, the number of people anticipated to enrol, or actually enrolled, in these trials has gradually declined from a median sample size of 128 participants in 2006 to 80 in 2020 (Box 3). Internationally, similar trends have been observed (eg, in the US). Several factors may explain these smaller sample sizes. First, there has been an increase in registrations of earlier phase drug trials, which has grown substantially from 9% in 2006 (35/390) to 40% in 2020 (222/557), while the proportion of phase 3 and 4 trials has halved from 50% in 2006 (196/390) to 26% in 2020 (143/557; Box 4). This might reflect changing registration practices resulting in more complete capture of early phase trials in recent years. Second, anticipated operational challenges such as delays in starting the trial, difficulty in recruiting participants,

### Anna Lene Seidler\* D

Melina L Willson\* Mason Aberoumand Jonathan G Williams

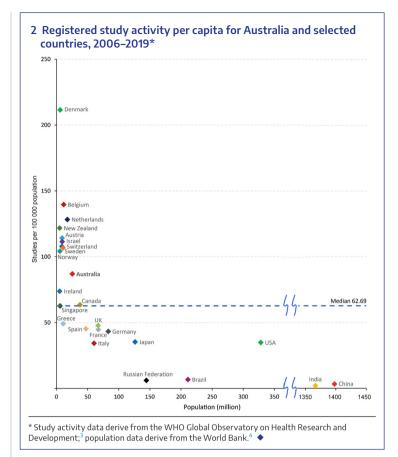
> Kylie E Hunter Angie Barba R John Simes Angela Webster

NHMRC Clinical Trials Centre, University of Sydney, Sydney, NSW.

\*Equal first authors.

lene.seidler@ sydney.edu.au

## 1 Overall characteristics of Australian clinical trials, 2006–2020 Australian clinical trials registered on the Australian New Zealand Clinical Trials Registry (ANZCTR) > 8.7 million participants Randomised controlled trials Multinational Australian trials 78% 31% 18,453 Overall, 68% of trials on the ANZCTR were trials registered prospectively 45% had some industry involvement time of registration Median trial sample size in 2020 was 80 (down from 128 in 2006) 23% of study investigators plan to make individual participant data available for re-use at the time of registration TOP THREE CONDITIONS STUDIED: PURPOSE: 6% Education 3% Diagnosis 1% Other INTERVENTIONS: Drug trials By total participants 45% 55% 0.8% of trials have a specific focus on the health of Aboriginal and/or Torres Strait Islander peoples



and insufficient funding can contribute to small sample sizes. Other factors could include greater targeting of restricted populations (eg, recruitment by biomarker status), or greater efficiencies in design, such as increasing reliance on surrogate outcomes (a potentially less relevant outcome requiring smaller sample sizes), which might lead to fewer trials informing patient care. Overall, it is key to prioritise quality over quantity by improving trial methodology and doing trials strategically to maximise health impact. Il, Il

# Broad scope of health conditions and interventions addressed by variety of funders

From 2006 to 2020, the most frequently studied health conditions based on number of trials were cancer (20%, 3666/18453), mental health (13%, 2413/18453) and cardiovascular diseases (10%, 1841/18453; Box 5). In the last five years, the number of trials focused on neurological conditions and public health topics have overtaken trials on cardiovascular diseases, though the difference is small. We assessed how trial activity, defined by the total number of trial participants per condition, relates to national burden of disease (measured by disability-adjusted life-years). Compared with burden of disease, cancer and cardiovascular trials seem to be well represented, whereas mental health, neurological and musculoskeletal trials seem to include fewer participants than expected.

Most Australian trials examine treatment strategies (75%, 13716/18375), followed by prevention (15%,

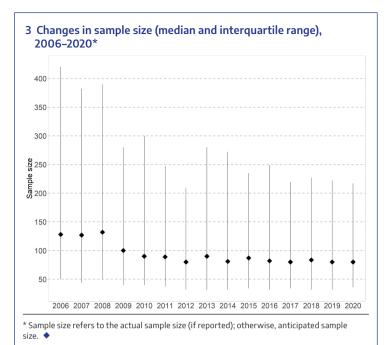
2678/18375). Although drugs are the most studied intervention type, with 45% of trials (8292/18453) from 2006 to 2020, their proportion has declined (55% in 2006; 33% in 2020). The 77% of non-drug trials registered in 2020 included prevention, devices, behaviour, lifestyle, and other non-drug treatments.

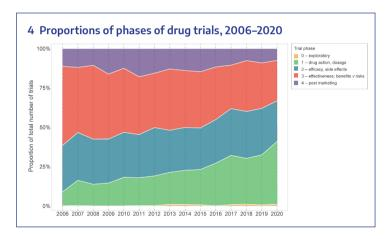
The economic investment in Australian trials is substantial, with an estimated \$1.4 billion of public and private funding committed in 2019. Trials in Australia are conducted through universities, hospitals, individuals, government, charities, and commercial entities. Just under half (45%) of trials registered between 2006 and 2020 declared industry involvement (ie, industry funding, sponsorship/collaboration, or combination). Industry involvement typically also means industry funding; 93% of trials with industry involvement were also funded by industry. 15 Trials with industry involvement differ in their characteristics from non-industry trials; for instance, they are more likely to study treatments rather than prevention or education interventions. 15 Targeted public funding schemes (eg, Medical Research Futures Fund Australia) can support the prioritisation of diverse research themes

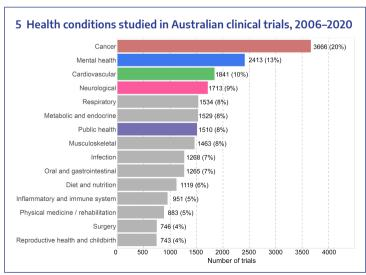
such as rare diseases and public health interventions. Thus, a combination of public- and industry-funded trials is important to sustain the breadth of trials in Australia.

# Understanding diversity and inclusion in trials hampered by poor availability of metrics

Trials in diverse settings and involving diverse participants are most likely to produce generalisable results to inform care. 16,17 Yet, we are unable to provide an overview of trial participation in Australian trials based on sex, gender, cultural, ethnic and linguistic diversity because this information is not collected consistently in most public resources, including trial registries. Two actions are in development: first, the ANZCTR is scoping options to capture data on sex and gender diversity in a standardised way; second, recommendations for consistent methods of collecting information about cultural, ethnic and linguistic diversity in trials are outlined by the Australian Clinical Trials Alliance.<sup>17</sup> These issues also apply to other underrepresented groups (eg, older adults, those with co-morbid illness or rare diseases). Representation and transparent reporting of outcomes for diverse groups in trials are crucial to ensure health care meets the needs of all population groups. An important area to consider when addressing representativeness in Australian trials is involving Aboriginal and Torres Strait Islander peoples. We were unable to assess overall participation in trials in Australia since this information was not explicitly recorded on the ANZCTR or other trial registries. However, we can







estimate the number of trials focusing on the health of Aboriginal and Torres Strait Islander peoples exclusively by searching trial eligibility criteria. We found that these trials have slightly increased over time; from two trials (0.3% of all trials) in 2006

to 16 trials (1% of all trials) in 2019. Trials focusing exclusively on health of Aboriginal and Torres Strait Islander peoples were more likely to investigate prevention over treatment than other Australian trials (prevention:  $36\% \ v$  15%; treatment:  $52\% \ v$  75%) and were less likely to be funded by industry (7% v 17%). Engagement with Aboriginal and Torres Strait Islander communities would be a first step to understand how information on trial participation might be documented and analysed in line with the principles of Indigenous data sovereignty.  $^{19}$ 

# Hesitancy in uptake of opportunities for open science

The open science movement aims to make research processes, data, and dissemination accessible and transparent. This increases the efficiency and effectiveness of scientific research in improving human health outcomes and encourages public trust in science. In this spirit and in line with international standards, trial registries have the capacity for trialists to report results and trial protocols,<sup>20</sup> the latter being critical for interpreting results. In contrast to other registries operating in similar regulatory frameworks, such as the ISRCTN registry in the UK,<sup>21</sup> uptake was low for the ANZCTR (ie, reporting results: ANZCTR, < 13% of registered trials v ISRCTN, 54%; reporting protocols: ANZCTR, <8% v ISRCTN, 22%). Prospective trial registration is another important cornerstone of the open science movement which the ANZCTR is promoting and facilitating, with in-depth analyses published elsewhere.<sup>22</sup>

Another aspect of the open science movement is data sharing. This has many advantages — new research questions can be answered without new recruitment, and more nuanced data can be accessed to inform clinical practice guidelines. Since October 2018, the International Committee of Medical Journal Editors and the World Health Organization (WHO) have required trialists to state whether they plan to share de-identified data at the time of registration. 20,24 Since then, only 485 (23%) of 2143 Australian trials have indicated the intention to share data. Internationally, rates are similar, with 23% of trials on the WHO trials platform

intending to share data.<sup>25</sup> Detailed analyses of barriers and pathways for data sharing are published elsewhere.<sup>26</sup> Building the right infrastructure and regulatory frameworks to facilitate data on-use is important. The Health Studies National Data Asset

program<sup>27</sup> coordinated by the Australian Research Data Commons has delivered such infrastructure by building a network of Australian researchers with the skills and processes to share data. This model can be adapted by other countries to develop initiatives for better international data sharing and collaboration. Putting in place measures to increase the uptake of open science, including protocol publication, results reporting and data sharing, is critical to maximise knowledge gain from trials and ensure health care decisions are based on a complete and high quality evidence base.

### Conclusion

This snapshot on the trials landscape in Australia shows a healthy trial activity compared with other countries. There is diversity in health topics and trial phases being investigated, enabled by a range of funding sources. We have highlighted areas requiring further investigation, including the impact of the COVID-19 pandemic on trials, and trials becoming smaller over time. Areas in need of improvement include reporting on the inclusion of priority groups, and increasing results reporting and data sharing via trial registries. Trial registries are a unique resource that can inform future research prioritisation, facilitate open science, and help increase awareness of trials for Australian health care workers, researchers, and the public. The full report is available online.<sup>2</sup>

**Acknowledgements:** We acknowledge funding from the Australian Government National Collaborative Research Infrastructure Strategy program, administered via Therapeutic Innovation Australia. Anna Lene Seidler, John Simes and Angela Webster are supported by NHMRC investigator grants (1177117, 2009432, 2009800). The funding sources had no role in the planning, writing or publication of the work. We also acknowledge contributions from Lisa Askie, Peta Skeers, Sherrie Liu and Ava Tan.

**Open access:** Open access publishing facilitated by The University of Sydney, as part of the Wiley - The University of Sydney agreement via the Council of Australian University Librarians.

Competing interests: No relevant disclosures.

**Provenance:** Not commissioned; externally peer reviewed.

© 2023 The Authors. *Medical Journal of Australia* published by John Wiley & Sons Australia, Ltd on behalf of AMPCo Pty Ltd.

This is an open access article under the terms of the Creative Commons Attribution License, which permits use, distribution and reproduction in any medium, provided the original work is properly cited.

- 1 Askie LM, Hunter KE, Berber S, et al. The clinical trials landscape in Australia 2006–2015. Sydney: Australian New Zealand Clinical Trials Registry, 2017. https://www.anzctr.org.au/docs/ClinicalTr ialsInAustralia2006-2015.pdf (viewed May 2023).
- Willson ML, Seidler AL, Aberoumand M, et al. Latest update of the clinical trials landscape in Australia 2006 – 2020. Sydney: Australian New Zealand Clinical Trials Registry, 2022. https://ses. library.usyd.edu.au/handle/2123/29703.2 (viewed May 2023).
- 3 World Health Organization. Number of clinical trial registrations by location, disease, phase of development, age and sex of trial participants (1999-2021). https://www.who.int/observatories/global-observatory-on-health-research-and-development/monitoring/number-of-trial-registrations-by-year-location-disease-and-phase-of-development (viewed Nov 2022).
- 4 The World Bank. DataBank: population estimates and projections. https://databank.worldbank.org/source/population-estimates-and-projections (viewed Nov 2022).

- 5 Australian Commission on Safety and Quality in Health Care. The National Clinical Trials Governance Framework and user guide for health service organisations conducting clinical trials. Sydney: ACSQHC, 2022. htttps://www.safetyandquality.gov.au/standards/ national-clinical-trials-governance-framework (viewed May 2023).
- 6 Australian Commission on Safety and Quality in Health Care. The National One Stop Shop a national cross government platform for health-related human research. https://www.safet yandquality.gov.au/our-work/health-and-human-research/natio nal-one-stop-shop-national-platform-health-related-human-research (viewed Nov 2022).
- 7 Lasch F, Psarelli EE, Herold R, et al. The impact of COVID-19 on the initiation of clinical trials in Europe and the United States. Clin Pharmacol Ther 2022; 111: 1093-102.
- 8 Lamont EB, Diamond SS, Katriel RG, et al. Trends in oncology clinical trials launched before and during the COVID-19 pandemic. JAMA Netw Open 2021; 4: e2036353.
- 9 Gresham G, Meinert JL, Gresham AG, Meinert CL. Assessment of trends in the design, accrual, and completion of trials registered in ClinicalTrials. gov by sponsor type, 2000-2019. JAMA Netw Open 2020: 3: e2014682.
- 10 Briffa T, Symons T, Zeps N, et al. Normalising comparative effectiveness trials as clinical practice. *Trials* 2021; 22: 1-4.
- 11 Altman DG. The scandal of poor medical research. *BMJ* 1994: 308: 283-284
- 12 Ioannidis JP. The mass production of redundant, misleading, and conflicted systematic reviews and meta-analyses. *Milbank Q* 2016; 94: 485-514.
- 13 Australian Institute for Health and Welfare. Australian Burden of Disease Study: impact and causes of illness and death in Australia 2015 (Australian Burden of Disease Series no. 19; Cat. no. BOD 22). Canberra: AIHW, 2019. https://www.aihw.gov.au/getmedia/c076f42f-61ea-4348-9c0a-d996353e838f/aihw-bod-22.pdf. aspx?inline=true (viewed Nov 2022).
- 14 MTPConnect. Australia's clinical trials sector. 2021. https://www.mtpconnect.org.au/images/MTPConnect\_2021\_AustraliasClinicalTrialsSectorReport.pdf (viewed Nov 2022).
- 15 Seidler AL, Hunter KE, Chartres N, Askie LM. Associations between industry involvement and study characteristics at the time of trial registration in biomedical research. PLoS One 2019; 14: e0222117.
- 16 World Health Organization. Strengthening clinical trials to provide high-quality evidence on health interventions and to improve research quality and coordination. WHA75.8, 27 May 2022. https://apps.who.int/gb/ebwha/pdf\_files/WHA75/A75\_R8-en.pdf (viewed Nov 2022).
- 17 Australian Clinical Trials Alliance. Advancing clinical trial awareness, involvement and access for people from culturally and linguistically diverse backgrounds. https://clinicaltrialsalliance.org. au/wp-content/uploads/2023/05/20230502\_ACTA\_CALD-in-Clini cal-Trials-Reccomendations.pdf (viewed May 2023).
- 18 Xu G, Modi D, Hunter KE, et al. Landscape of clinical trial activity focusing on Indigenous health in Australia: an overview using clinical trial registry data from 2008-2018. BMC Public Health 2022; 22: 971.
- 19 Maiam nayri Wingara and Australian Indigenous Governance Institute. Indigenous data sovereignty communique, Indigenous Data Sovereignty Summit, 20 June 2018, Canberra, ACT. https://static1.squarespace.com/static/5b3043afb40b9d20411f 3512/t/63ed934fe861fa061ebb9202/1676514134724/Communique-Indigenous-Data-Sovereignty-Summit.pdf (viewed Nov 2022).
- 20 World Health Organization International Clinical Trials Registry Platform. WHO Trial Registration Data Set (Version 1.3.1). https:// www.who.int/clinical-trials-registry-platform/network/whodata-set (viewed Nov 2022).
- 21 ISRCTN registry. https://www.isrctn.com/search?q= (viewed May 2023).
- 22 Hunter KE, Seidler AL, Askie LM. Prospective registration trends, reasons for retrospective registration and mechanisms to increase prospective registration compliance: descriptive analysis and survey. *BMJ Open* 2018; 8: e019983.
- 23 Tan AC, Jiang I, Askie L, et al. Prevalence of trial registration varies by study characteristics and risk of bias. *J Clin Epidemiol* 2019; 113: 674-776

# Perspectives

- **24** Taichman DB, Sahni P, Pinborg A, et al. Data sharing statements for clinical trials: a requirement of the International Committee of Medical Journal Editors. *Ann Intern Med* 2017; 167: 63-65.
- 25 Merson L, Ndwandwe D, Malinga T, et al. Promotion of data sharing needs more than an emergency: an analysis of trends across clinical trials registered on the International Clinical Trials Registry Platform. *Wellcome Open Res* 2022; 7: 101.
- 26 Tan AC, Askie LM, Hunter KE, et al. Data sharing—trialists' plans at registration, attitudes, barriers and facilitators: a cohort study and cross-sectional survey. Res Synth Methods 2021; 12: 641-657.
- 27 Australian Research Data Commons. Health Studies Australian National Data Asset. https://ardc.edu.au/program/health-studies-australian-national-data-asset (viewed Nov 2022). ■

### **Supporting Information**

Additional Supporting Information is included with the online version of this article.