

Supporting Information

Supplementary methods and results

This appendix was part of the submitted manuscript and has been peer reviewed. It is posted as supplied by the authors.

Appendix to: Stengel D, Hönning A, Just S, et al. The CRECHE study: testing the urban myth that chocolate Santa Clauses are re-wrapped Easter Bunnies. *Med J Aust* 2021; doi: 10.5694/mja2.51346.

Figure 1. The Contour Resemblance Scale (CRS)

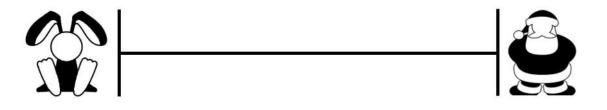


Figure 2. The Generic Risk Items Noted by Chocolate-consumers in Health care settings (GRINCH) questionnaire (English version)

CRECHE GRINCH Questionnaire



Dear Participant,

The first Christmas treats are available in stores, and hollow chocolate figurines such as Santa Clauses will be a popular present in our hospitals during the coming festive season. As part of a research project and an **anonymous** survey, we would like to hear from you how you rate five statements.

Please indicate first

1.	your gender	O female	O male	O diverse			
2.	your age (years)	O <20	0 20 - 34	0 35 - 49	0 50 - 64	0 65 - 79	0 >79

and 3. the reason why you are here today: I am a

O patient O relative O other visitor O staff member, medical O staff member, non-medical

Let's start- please tick whether and to what extent you agree with statements 4 - 8:

	Strongly agree	Agree	Neutral	Disagree	Strongly disagree	Cannot say
4. I like to eat chocolate	0	0	0	0	0	0
5. Chocolate Santa Clauses are repackaged chocolate Easter Bunnies	0	0	0	0	0	0
6. Expired chocolate is harmful to health	0	0	0	0	0	0
 Chocolate gifts should be checked for food safety in the hospital 	0	0	0	0	0	0
8. I once felt uncomfortable after eating expired chocolate	0	0	0	0	0	0

We are grateful for your time - get well and stay healthy,

Your CRECHE study team

Figure 3. Figurines reconstructed with whole body computed tomography (site 1)

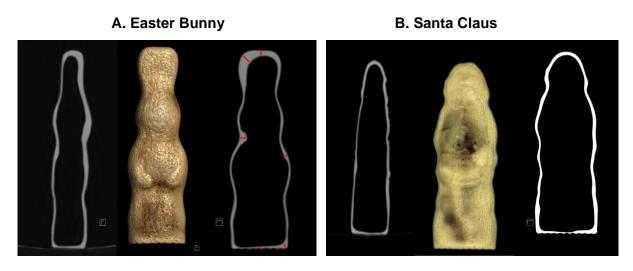
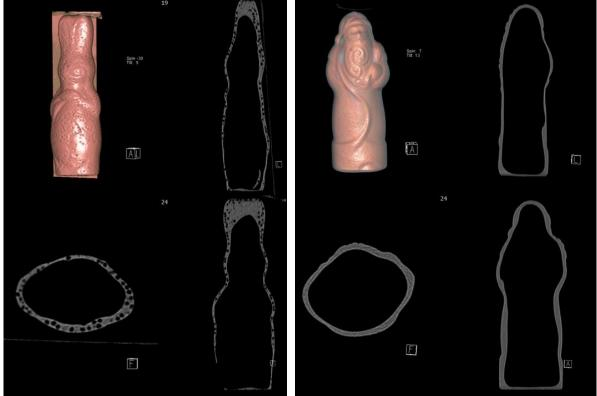


Figure 4. Figurines reconstructed with whole body computed tomography (site 2)



B. Santa Claus



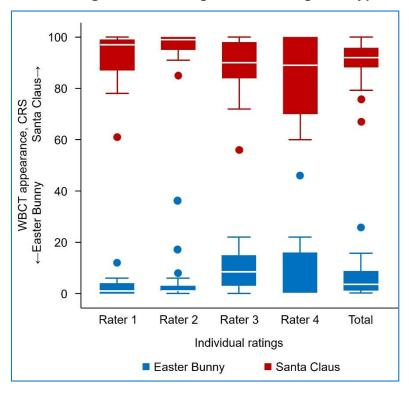


Figure 5. Individual radiologists' CRS ratings blinded to figurine type

Figure 6. STROBE flowchart of GRINCH questionnaire respondents

